

≤ 3 Months of age				
Children in USIIS born between 3/2/2022 and 7/1/2022				
	Total	%		
Central health district	124	-		
≥1 dose DTaP	122	98.4		
≥1 dose polio	121	97.6		
≥1 dose Hib	120	96.8		
≥1 dose HepB	122	98.4		
≥2 doses HepB	110	88.7		
≥1 dose PCV	120	96.8		

≤ 13 Months of age					
Children in USIIS born between 6/2/2021 and 7/1/2022					
	Total	%			
Central health district	800	-			
≥3 doses DTaP	414	51.8			
≥2 doses polio	583	72.9			
≥1 dose MMR	40	5.0			
≥2 doses Hib	574	71.8			
≥3 doses Hib	299	37.4			
≥2 doses HepB	758	94.8			
≥3 doses HepB	502	62.8			
≥1 dose varicella	36	4.5			
≥3 doses PCV	399	49.9			

≤ 5 Months of age					
Children in USIIS born between 1/2/2022 and 7/1/2022					
	Total	%			
Central health district	261	-			
≥2 doses DTaP 88 33.7					
≥2 doses polio	86	33.0			
≥2 doses Hib	81	31.0			
≥2 doses HepB	234	89.7			
≥2 doses PCV	86	33.0			

< 19 Months of age					
Children in USIIS born between 12/2/2020 and 7/1/2022					
	Total	%			
Central health district	1304	-			
≥3 doses DTaP	839	64.3			
≥4 doses DTaP	88	6.7			
≥3 doses polio	830	63.7			
≥1 dose MMR	398	30.5			
≥3 doses Hib	669	51.3			
≥1 dose Hib	1279	98.1			
≥3 doses HepB	939	72.0			
≥1 dose varicella	376	28.8			
≥3 doses PCV	812	62.3			
≥4 doses PCV	317	24.3			
4:3:1	83	6.4			
4:3:1:3	83	6.4			
4:3:1:4	79	6.1			
4:3:1:3:3	82	6.3			
4:3:1:0:3	82	6.3			
4:3:1:4:3	71	5.4			
4:3:1:3:3:1	82	6.3			
4:3:1:0:3:1	82	6.3			
4:3:1:4:3:1	71	5.4			

<24 Months of age					
Children in USIIS born between 7/2/2020 and 7/1/2022					
	Total	%			
Central health district	1710	-			
≥3 doses DTaP	1193	69.8			
≥4 doses DTaP	317	18.5			
≥3 doses polio	1181	69.1			
≥1 dose MMR	730	42.7			
≥3 doses Hib	1011	59.1			
≥1 dose Hib	1678	98.1			
≥3 doses HepB	1301	76.1			
≥1 dose varicella	704	41.2			
≥3 doses PCV	1162	68.0			
≥4 doses PCV	600	35.1			
4:3:1	309	18.1			
4:3:1:3	308	18.0			
4:3:1:4	291	17.0			
4:3:1:3:3	306	17.9			
4:3:1:0:3	307	18.0			
4:3:1:4:3	227	13.3			
4:3:1:3:3:1	305	17.8			
4:3:1:0:3:1	306	17.9			
4:3:1:4:3:1	226	13.2			
4:3:1:3:3:1:4	287	16.8			

24–35 Months of age					
Children in USIIS born between 7/2/2019 and 7/1/2020					
	Total	%			
Central health district	1024	-			
≥3 doses DTaP	923	90.1			
≥4 doses DTaP	722	70.5			
≥3 doses polio	915	89.4			
≥1 dose MMR	888	86.7			
≥3 doses Hib	889	86.8			
≥1 dose Hib	1010	98.6			
≥3 doses HepB	929	90.7			
HepB birth	848	82.8			
≥1 dose varicella	877	85.6			
≥3 doses PCV	910	88.9			
≥4 doses PCV	751	73.3			
≥2 doses HepA	641	62.6			
≥1 dose rota	864	84.4			
4:3:1	716	69.9			
4:3:1:3	715	69.8			
4:3:1:4	664	64.8			
4:3:1:3:3	711	69.4			
4:3:1:0:3:1	708	69.1			
4:3:1:3:3:1	707	69.0			
4:3:1:4:3:1	518	50.6			
4:3:1:0:3:1:4	661	64.6			
4:3:1:3:3:1:4	661	64.6			

12–17 Years of age				
Children in USIIS born between				
112	2/2004 and 7/1/20	10		
	Total	%		
Central health district	10229	-		
1 HPV	4892	47.8		
2 HPV	2373	23.2		
3 HPV	149	1.5		
HPV UTD	1831	17.9		
	Male total	Male %		
Central health district	5339	-		
1 HPV	2438	45.7		
2 HPV	1127	21.1		
3 HPV	69	1.3		
HPV UTD	874	16.4		
	Female total	Female %		
Central health district	4877	-		
1 HPV	2451	50.3		
2 HPV	1246	25.5		
3 HPV	80	1.6		
HPV UTD	957	19.6		

12–17 Years of age			
Children in USIIS born between 7/2/2004 and 7/1/2010			
Total %			
Central health district	10229	-	
≥1 dose meningococcal 7504 73.4			
≥1 dose TdaP	7647	74.8	
≥1 dose varicella	9176	89.7	
≥2 doses varicella	8301	81.2	

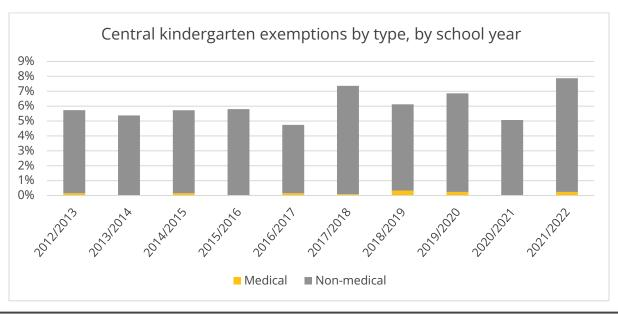
16–18 Years of age					
Children in USIIS born between 7/2/2004 and 7/1/2006					
Total %					
Central health district	3596	-			
≥2 doses 406 11.3					
≥1 dose MenB	105	2.9			

≤18 Years of age					
Children in USIIS born after 7/2/2003					
	Total	%			
Central health district	26481	-			
≥1 dose influenza in lifetime	16745	63.2			
≥1 dose influenza last flu season*	4574	17.3			

<sup>\*</sup> Last flu season between 7/1/2021 and 6/30/2022.

Immunization status by school district 2021/22										
	Ju	ab	Mill	lard	N. Sa	npete	Piı	ute	Sev	vier
	Adequately	Total								
	immun.	exempt (%)								
Kindergarten school entry	87.0	10.5	80.1	5.2	86.2	13.2	100.0	0.0	88.5	8.0
Second dose MMR (K-12)	92.7	7.1	93.4	4.7	92.3	7.6	93.4	6.2	95.9	3.9
7th grade school entry	87.8	10.9	88.4	6.2	83.7	10.1	93.5	0.0	89.5	6.4
	S. Sar	npete	Tin	ntic	Wa	yne	Charter	schools	Private	schools
	Adequately	Total								
	immun.	exempt (%)	lmmun.	Exempt (%)	immun.	exempt (%)	immun.	exempt (%)	immun.	exempt (%)
Kindergarten school entry	88.3	5.7	100.0	0.0	90.9	6.1	-	-	-	-
Second dose MMR (K-12)	94.9	4.7	98.4	1.2	94.1	5.5	-	-	-	-
7th grade school entry	90.9	6.7	95.7	0.0	85.7	14.3	-	-	100.0	0.0

Immunization status for childcare 2021/22						
Adequately Total immunized (%) exemptions (%)						
Licensed childcare facilities	89.2	4.5				
Head Start 91.8 8.2						

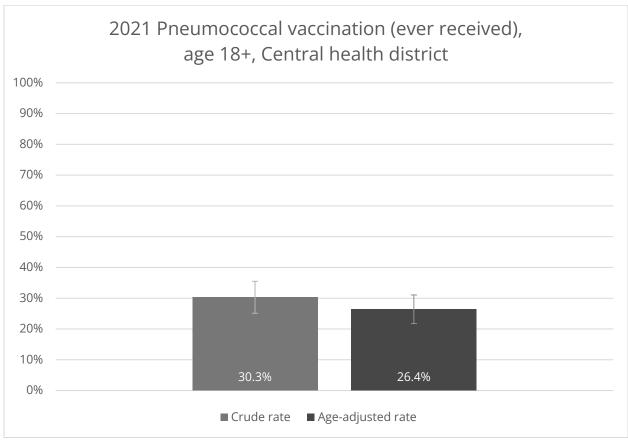


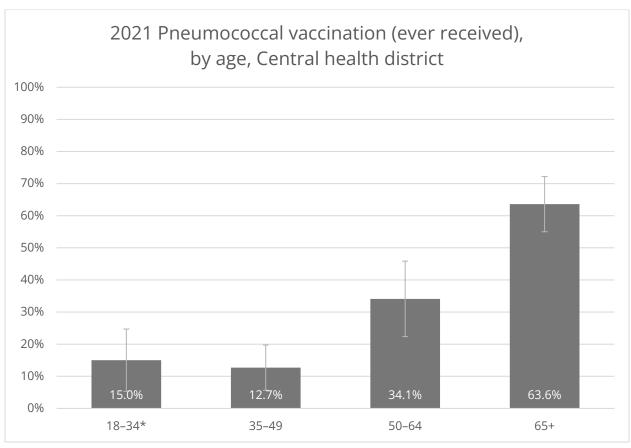
≥19 Years of age		
Adults in USIIS born on or before 7/1/2003		
	Total	%
Central health district	78779	-
≥1 dose influenza last season*	15704	19.9
≥1 dose Tdap	35601	45.2
≥1 dose varicella	9844	12.5
≥1 dose HPV	5065	6.4
≥1 dose Zoster**	4717	13.0
≥1 dose MMR	24655	31.3
≥1 dose PCV	13465	17.1
≥1 dose PPSV23***	12062	51.8
≥1 dose Hep A	23204	29.5
≥1 dose Hep B	25652	32.6
≥1 dose Meningococcal	8650	11.0
≥1 dose Men B	379	0.5
≥1 dose Hib	14540	18.5

<sup>\*</sup> Last flu season between 7/1/2021 and 6/30/2022.

<sup>\*\*</sup> Zoster vaccination only available to adults age 50+. This measure reports only the percentage of adults age 50+ who are vaccinated with the zoster vaccine.

<sup>\*\*\*</sup> PPSV23 vaccination only recommended for adults age 65+. This measure reports only the percentage of adults age 65+ who are vaccinated with PPSV23.





Data source: BRFSS, Utah, 2021, crude and age-adjusted rates (Ref 2).

<sup>\*</sup> Use caution in interpretation; the estimate has a coefficient of variation >30% and is deemed unreliable by DHHS standards.

